


INVESTING IN GEORGIA'S ENERGY, LAND & WATER RESOURCES







Georgia Energy Landscape

Kristofor Anderson

August 7, 2014



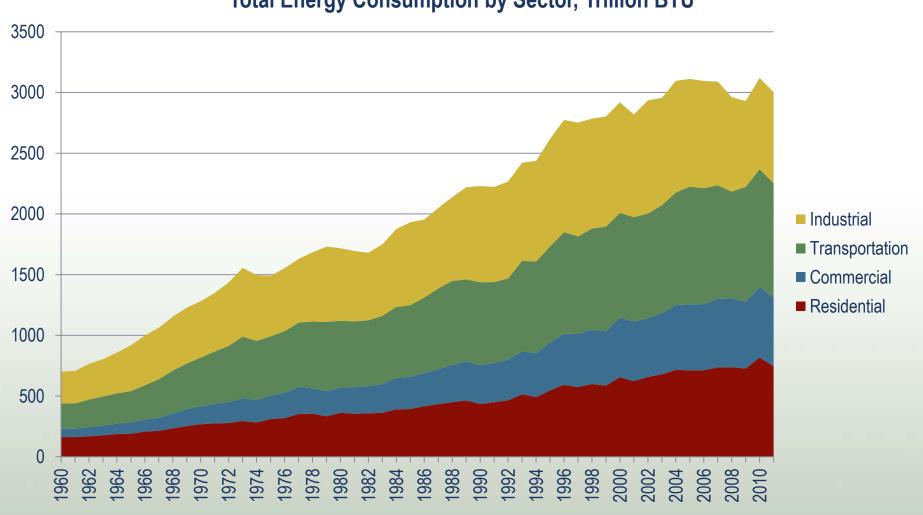
Overview

- Energy Consumption in Georgia
- Electric Generation and Capacity in Georgia
- Emissions
- Utilities in Georgia
- Key Observations

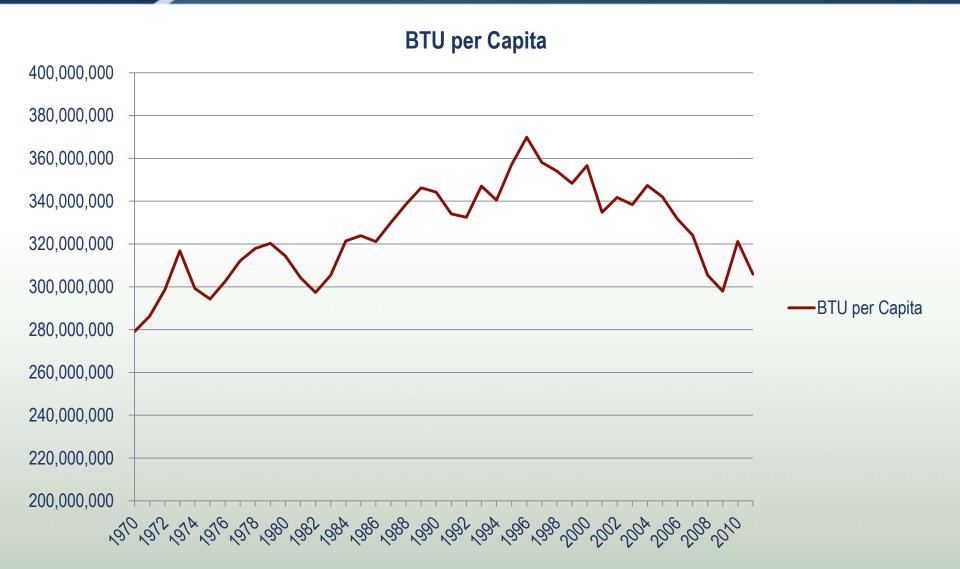
^{*} All data in this presentation is from the U.S. Energy Information Administration (EIA), which is part of the U.S. Department of Energy. www.eia.gov



Total Energy Consumption by Sector, Trillion BTU







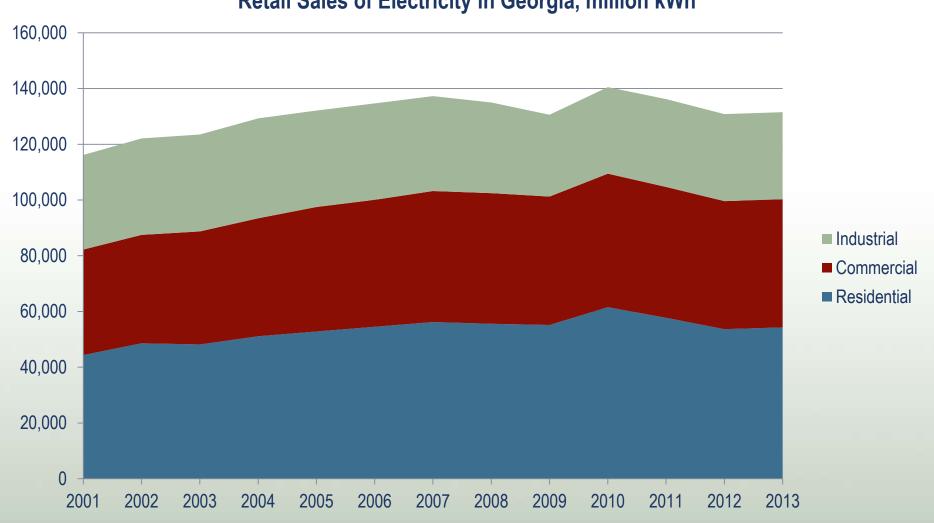


BTU per Dollar of GDP



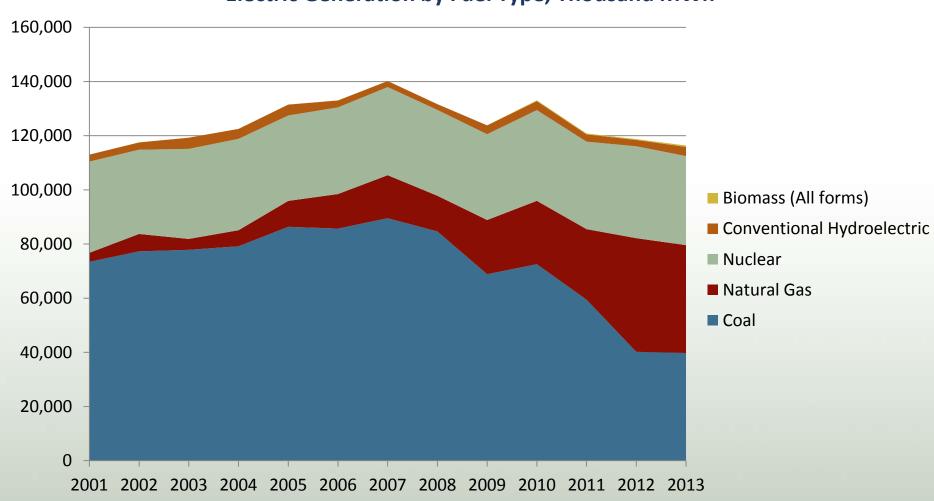


Retail Sales of Electricity in Georgia, million kWh



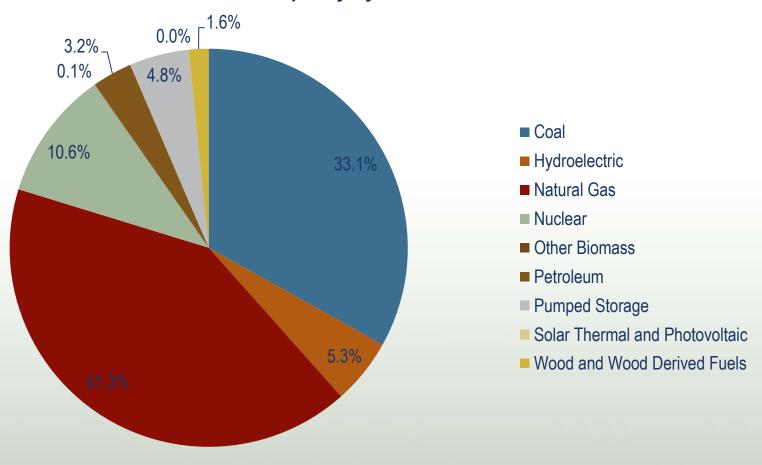


Electric Generation by Fuel Type, Thousand MWh



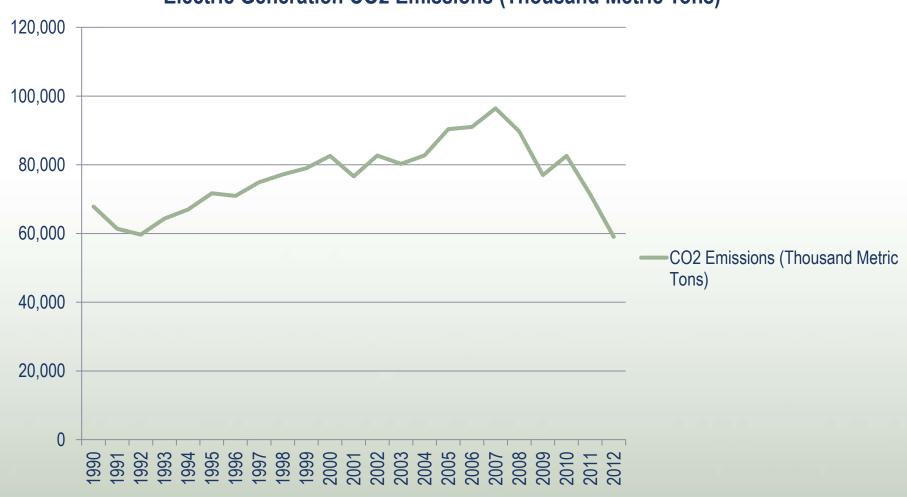


Electric Capacity by Fuel, 2012





Electric Generation CO2 Emissions (Thousand Metric Tons)





Utilities in Georgia

	Investor Owned	Public	Cooperative	Total
Number of Utilities	1	53	42	96
Number of Retail Customers	2,370,982	337,952	1,927,490	4,636,424
Retail Sales (MWh)	81,742,411	11,601,562	37,634,899	130,978,872
Percentage of Retail Sales	62.4	8.9	28.7	100

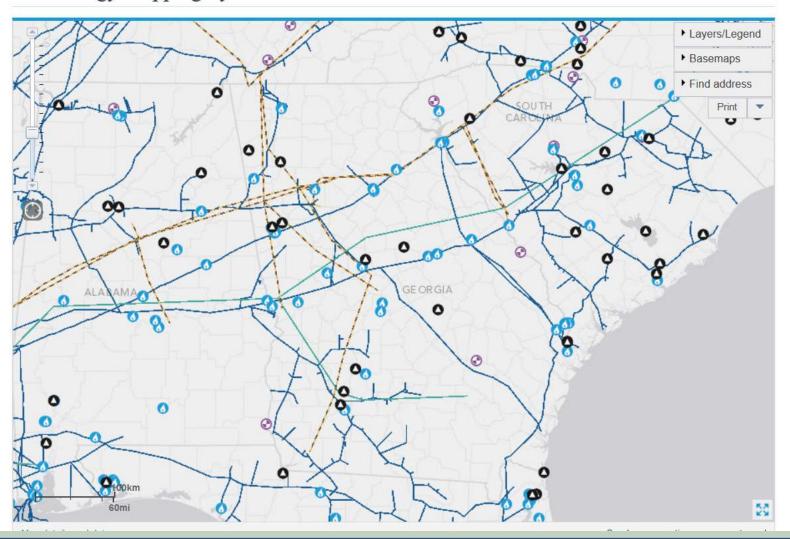


Ten Largest Plants by Capacity, 2012

	Plant	Primary Energy Source	Net Summer Capacity (MW)
1	Scherer	Coal	3,407
2	Bowen	Coal	3,234
3	Jack McDonough	Natural Gas	2,578
4	Vogtle	Nuclear	2,302
5	Wansley	Coal	1,793
6	Edwin I Hatch	Nuclear	1,759
7	Harllee Branch	Coal	1,607
8			
9	Yates McIntosh Combined Cycle Facility	Coal Natural Gas	1,286 1,257
	Monteson Combined Cycle I delity	Hatarar Gao	
10	Thomas A Smith Energy Facility	Natural Gas	1,250



U.S. Energy Mapping System





Key Observations


- Electricity consumption growing, albeit slowly
 - However, using energy more efficiently
- Significant growth in natural gas use for electric generation
 - Lower carbon intensity
 - Historical price fluctuations
 - Pipeline dependency
- Growth in zero carbon sources, including nuclear, solar, and wind



INVESTING IN GEORGIA'S ENERGY, LAND & WATER RESOURCES







Kristofor Anderson

Energy Assurance Program Manager 404-584-1031 <u>kristofor@gefa.ga.gov</u>

> 233 Peachtree St. NE Harris Tower, Suite 900 Atlanta, Georgia 30303