

Environmental Protection Division

February 6, 2023

Richard E. Dunn, Director

EPD Director's Office

2 Martin Luther King, Jr. Drive Suite 1456, East Tower Atlanta, Georgia 30334 404-656-4713

MEMORANDUM

To: Karen Hays, Air Branch Chief

Through: James Boylan, Assistant Branch Chief

Through: DeAnna Oser, Ambient Monitoring Program Manager

From: Jaime Gore, Operations 1 Unit Manager

RE: Cobb – December 12 – 24, 2021, Sampling Results for Ethylene Oxide

Samples of Ethylene Oxide (EtO) were collected during the period of December 12 – December 24, 2021, by the Ambient Monitoring Program in the Cobb area to characterize the EtO concentration. Each of the samples were sent to the Georgia Environmental Protection Division Laboratory (EPD) for analysis. The Qualifier code of "SQ" indicates the analysis of the sample was above the method detection limit but below the practical quantification limit. The Qualifier code of "3" was given to samples to indicate that integrity of the field data may have been compromised. The Qualifier code of "2" was given to samples to indicate that the collection deviated from established procedures, but the integrity of the sample was not compromised.

Location	Date	Qualifier	EtO Concentration (µg/m³)
S2	12/12/2021	SQ, 3	0.07
S2	12/24/2021	3	0.23
S2 QA	12/12/2021	SQ, 3	0.08
S6 SA	12/24/2021	2	0.21
S7 SA	12/24/2021	2	0.30

If you have any questions, please let me know.

JCG

5804 Peachtree Corners East, Norcross, GA 30092-3403 (678) 248-7383

LABORATORY REPORT

Date Collected: 12/6/2021 Time Collected: 0:00 Sample Collector: H. STREET TO: Ga EPD Air Program Canister Number: 110302 **EPD** Air Prot Ambient Monitoring 4244 International Pkwy Ste 120 Canister Cleaned: 11/15/2021 Atlanta, GA 30354 Received By: HΖ Date Received: 12/8/2021 Sample ID: AK90671 Time Received: 11:35 AM Facility Name: SOUTH DEKALB Project: AIR Site ID: 013-089-0002 Reporting Date: Location ID: QCCAN 2/18/2022 Location Descr: Received Temperature: 22.9

ı	PARAMETI	ER EPA		QUA	LIFIER		ANALYSIS	MCL	. or
ANALYTE	CODE	NOTE METHOD	RESULT	UNITS	RL A	NALY	ST DATE	QC R	ange
ETO by EPA Method TO-15 QC B	atch 19426	61							
Bromofluorobenzene(Surrogate QC Std	.)	EPA TO-15	9.6350	ppbV		KL	12/15/2021	8 to	12
Ethylene Oxide		EPA TO-15	0.1617	ppbV	0.0232	KL	12/15/2021		
ETO Results by EPA Method TO-	15								
Bromofluorobenzene(Surrogate QC Std	.)	EPA TO-15	68.9193	ug/m3		KL	12/15/2021	57.22 to	85.84
Ethylene Oxide		EPA TO-15	0.2915	ug/m3	0.0418	KL	12/15/2021		

COMMENTS: \$ETO received in the lab at 4.8 psi.

ug/L: micrograms/liter mg/L: milligrams/liter mg/kg: milligrams/kilogram ug/kg: micrograms/kilogram ug/g: micrograms/gram ppm: parts per million ppb: parts per billion org/L: organisms/liter

<: less than MCL: Maximum Contaminant Level

RL: Reporting Limit LSPC: result less than lower specification USPC: result greater than upper specification TIE: Tentatively Identified or Estimated

VIOL: Violation (result exceeds MCL)

Laboratory Contacts:

Lab Director: Mark Tolbert 470-524-0577 Carmen Pyles 470-524-0629 Inorganics: Metals: Shene Jones 470-524-0544 Mary Bowman 470-524-0639 Organics: GC Mass Spec: Ralph Schulz 470-524-0684 Mary Bowman 470-524-0709 Microbiology:

Sample ID: AK90671 Page 1

5804 Peachtree Corners East, Norcross, GA 30092-3403 (678) 248-7383

LABORATORY REPORT

Date Collected: 12/12/2021 Time Collected: 0:00 Sample Collector: J. BRYANT TO: Ga EPD Air Program Chlorination: **EPD** Air Prot Ambient Monitoring 4244 International Pkwy Ste 120 Sample Type: Atlanta, GA 30354 Received By: HΖ Date Received: 12/21/2021 Sample ID: AK90672 Time Received: 11:29 AM Facility Name: COBB S2 QA Project: **DATA STUDY** Site ID: S2-QA Reporting Date: Location ID: 2/18/2022 Location Descr: Received Temperature: 21.5

1	PARAMET			QI	JALIFIE			ANALYSIS	MCL	. or
ANALYTE	CODE	NOTE METHOD	RESULT	UNITS		RL A	ANALY:	ST DATE	QC Ra	ange
ETO by EPA Method TO-15 QC B	atch 1943	39								
Bromofluorobenzene(Surrogate QC Sto	l.)	EPA TO-15	8.9168	ppbV			KL	12/21/2021	8 to	12
Ethylene Oxide		EPA TO-15	0.0427	ppbV	SQ	0.0232	KL	12/21/2021		
ETO Results by EPA Method TO-	15									
Bromofluorobenzene(Surrogate QC Sto	l.)	EPA TO-15	63.782	ug/m3			KL	12/21/2021	57.22 to	85.84
Ethylene Oxide		EPA TO-15	0.077	ug/m3	SQ	0.0418	KL	12/21/2021		

COMMENTS: \$ETO received in the lab at 3.5 in Hg.

ug/L: micrograms/liter mg/L: milligrams/kilogram mg/kg: milligrams/kilogram ug/kg: micrograms/kilogram ug/g: micrograms/gram ppm: parts per million ppb: parts per billion org/L: organisms/liter <: less than MCL: Maximum Contaminant Level RL: Reporting Limit

LSPC: result less than lower specification USPC: result greater than upper specification TIE: Tentatively Identified or Estimated VIOL: Violation (result exceeds MCL) **Laboratory Contacts:**

Lab Director: Mark Tolbert 470-524-0577 Carmen Pyles 470-524-0629 Inorganics: Metals: Shene Jones 470-524-0544 Mary Bowman 470-524-0639 Organics: GC Mass Spec: Ralph Schulz 470-524-0684 Mary Bowman 470-524-0709 Microbiology:

Sample ID: AK90672 Page 1

5804 Peachtree Corners East, Norcross, GA 30092-3403 (678) 248-7383

LABORATORY REPORT

Date Collected: 12/12/2021 Time Collected: 0:00 Sample Collector: J. BRYANT TO: Ga EPD Air Program Chlorination: **EPD** Air Prot Ambient Monitoring 4244 International Pkwy Ste 120 Sample Type: Atlanta, GA 30354 Received By: HΖ Date Received: 12/21/2021 Sample ID: AK90673 Time Received: 11:29 AM Facility Name: COBB S2 Project: **DATA STUDY** Site ID: Reporting Date: Location ID: 2/18/2022 Location Descr: Received Temperature: 21.4

1	PARAMET			QI	UALIFIE			ANALYSIS	MCL	. or
ANALYTE	CODE	NOTE METHOD	RESULT	UNITS		RL /	ANALY	ST DATE	QC R	ange
ETO by EPA Method TO-15 QC B	atch 1943	39								
Bromofluorobenzene(Surrogate QC Sto	l.)	EPA TO-15	9.6984	ppbV			KL	12/21/2021	8 to	12
Ethylene Oxide		EPA TO-15	0.0377	ppbV	SQ	0.0232	KL	12/21/2021		
ETO Results by EPA Method TO-	15									
Bromofluorobenzene(Surrogate QC Sto	l.)	EPA TO-15	69.3728	ug/m3			KL	12/21/2021	57.22 to	85.84
Ethylene Oxide		EPA TO-15	0.068	ug/m3	SQ	0.0418	KL	12/21/2021		

COMMENTS: \$ETO received in the lab at 3 in Hg.

ug/L: micrograms/liter mg/L: milligrams/liter mg/kg: milligrams/kilogram ug/kg: micrograms/kilogram ug/g: micrograms/gram ppm: parts per million ppb: parts per billion org/L: organisms/liter <: less than

MCL: Maximum Contaminant Level

RL: Reporting Limit

LSPC: result less than lower specification USPC: result greater than upper specification TIE: Tentatively Identified or Estimated VIOL: Violation (result exceeds MCL) **Laboratory Contacts:**

Lab Director: Mark Tolbert 470-524-0577 Carmen Pyles 470-524-0629 Inorganics: Metals: Shene Jones 470-524-0544 Mary Bowman 470-524-0639 Organics: GC Mass Spec: Ralph Schulz 470-524-0684 Mary Bowman 470-524-0709 Microbiology:

Sample ID: AK90673 Page 1

5804 Peachtree Corners East, Norcross, GA 30092-3403 (678) 248-7383

LABORATORY REPORT

Date Collected: 12/12/2021 Time Collected: 0:00 Sample Collector: J. BRYANT TO: Ga EPD Air Program Chlorination: **EPD** Air Prot Ambient Monitoring 4244 International Pkwy Ste 120 Sample Type: Atlanta, GA 30354 Received By: HΖ Date Received: 12/21/2021 Sample ID: AK90674 Time Received: 11:29 AM Facility Name: COVINGTON C2 QA Project: **DATA STUDY** Site ID: C2-QA Reporting Date: Location ID: 2/18/2022 Location Descr: Received Temperature: 20.4

PA	ARAMETER EPA		QU	ALIFIER		ANALYSIS	MCL	or
ANALYTE	CODE NOTE METHOD	RESULT	UNITS	RL	ANALY	ST DATE	QC R	ange
ETO by EPA Method TO-15								
Bromofluorobenzene(Surrogate QC Std.)	EPA TO-15	Not Analyzed	ppbV		KL	12/22/2021	8 to	12
Ethylene Oxide	EPA TO-15	Not Analyzed	ppbV	0.0232	KL	12/22/2021		
ETO Results by EPA Method TO-15	5							
Bromofluorobenzene(Surrogate QC Std.)	EPA TO-15	Not Analyzed	ug/m3		KL	12/22/2021	57.22 to	85.84
Ethylene Oxide	EPA TO-15	Not Analyzed	ug/m3	0.0418	KL	12/22/2021		

COMMENTS: \$ETO received in the lab at 9.5 in Hg. Sample not analyzed; canister did not have enough pressure to analyze 500ml.

ug/L: micrograms/liter mg/L: milligrams/liter mg/kg: milligrams/kilogram ug/kg: micrograms/kilogram ug/g: micrograms/gram ppm: parts per million ppb: parts per billion org/L: organisms/liter

<: less than MCL: Maximum Contaminant Level

RL: Reporting Limit LSPC: result less than lower specification USPC: result greater than upper specification TIE: Tentatively Identified or Estimated

VIOL: Violation (result exceeds MCL)

Laboratory Contacts:

Lab Director: Mark Tolbert 470-524-0577 Carmen Pyles 470-524-0629 Inorganics: Metals: Shene Jones 470-524-0544 Mary Bowman 470-524-0639 Organics: GC Mass Spec: Ralph Schulz 470-524-0684 Mary Bowman 470-524-0709 Microbiology:

Sample ID: AK90674 Page 1

5804 Peachtree Corners East, Norcross, GA 30092-3403 (678) 248-7383

LABORATORY REPORT

Date Collected: 12/12/2021 Time Collected: 0:00 Sample Collector: J. BRYANT TO: Ga EPD Air Program Chlorination: **EPD** Air Prot Ambient Monitoring 4244 International Pkwy Ste 120 Sample Type: Atlanta, GA 30354 Received By: HΖ Date Received: 12/21/2021 Sample ID: AK90675 Time Received: 11:29 AM Facility Name: COVINGTON C2 Project: **DATA STUDY** Site ID: Reporting Date: Location ID: 2/18/2022 Location Descr: Received Temperature: 19.6

ANALYTE	PARAMETE CODE	ER EPA NOTE METHOD	RESULT	QUA UNITS	LIFIER RL A	NALY	ANALYSIS ST DATE	MCL QC Ra	
ETO by EPA Method TO-15 QC E	Batch 19433	39							
Bromofluorobenzene(Surrogate QC St	d.)	EPA TO-15	9.4023	ppbV		KL	12/21/2021	8 to	12
Ethylene Oxide		EPA TO-15	0.1093	ppbV	0.0232	KL	12/21/2021		
ETO Results by EPA Method TO	-15								
Bromofluorobenzene(Surrogate QC St	d.)	EPA TO-15	67.2548	ug/m3		KL	12/21/2021	57.22 to	85.84
Ethylene Oxide		EPA TO-15	0.197	ug/m3	0.0418	KL	12/21/2021		

COMMENTS: \$ETO received in the lab at 5.5 in Hg.

ug/L: micrograms/liter mg/L: milligrams/liter mg/kg: milligrams/kilogram ug/kg: micrograms/kilogram ug/g: micrograms/gram ppm: parts per million ppb: parts per billion org/L: organisms/liter <: less than

MCL: Maximum Contaminant Level

RL: Reporting Limit

LSPC: result less than lower specification USPC: result greater than upper specification TIE: Tentatively Identified or Estimated VIOL: Violation (result exceeds MCL) **Laboratory Contacts:**

Lab Director: Mark Tolbert 470-524-0577 Carmen Pyles 470-524-0629 Inorganics: Metals: Shene Jones 470-524-0544 Mary Bowman 470-524-0639 Organics: GC Mass Spec: Ralph Schulz 470-524-0684 Mary Bowman 470-524-0709 Microbiology:

Sample ID: AK90675 Page 1

5804 Peachtree Corners East, Norcross, GA 30092-3403 (678) 248-7383

LABORATORY REPORT

Date Collected: 12/12/2021 Time Collected: 0:00 Sample Collector: J. BRYANT TO: Ga EPD Air Program Chlorination: **EPD** Air Prot Ambient Monitoring 4244 International Pkwy Ste 120 Sample Type: Atlanta, GA 30354 Received By: HΖ Date Received: 12/21/2021 Sample ID: AK90676 Time Received: 11:29 AM Facility Name: FULTON F2 Project: **DATA STUDY** Site ID: Reporting Date: Location ID: 2/18/2022 Location Descr: Received Temperature: 21.5

-	PARAMET	ER EPA		QI	UALIFII	ΞR		ANALYSIS	MCL	or
ANALYTE	CODE	NOTE METHOD	RESULT	UNITS		RL	ANALY	ST DATE	QC R	ange
ETO by EPA Method TO-15 QC B	atch 1943:	39								
Bromofluorobenzene(Surrogate QC Std	l.)	EPA TO-15	9.6877	ppbV			KL	12/21/2021	8 to	12
Ethylene Oxide		EPA TO-15	0.5366	ppbV	2	0.0232	2 KL	12/21/2021		
ETO Results by EPA Method TO-	15									
Bromofluorobenzene(Surrogate QC Std	l.)	EPA TO-15	69.2962	ug/m3			KL	12/21/2021	57.22 to	85.84
Ethylene Oxide		EPA TO-15	0.9673	ug/m3	2	0.0418	3 KL	12/21/2021		

COMMENTS: \$ETO received in the lab at 0.4 psi. Pressure difference of >0.5 psi between receipt from field and receipt in lab.

ug/L: micrograms/liter mg/L: milligrams/liter mg/kg: milligrams/kilogram ug/kg: micrograms/kilogram ug/g: micrograms/gram ppm: parts per million ppb: parts per billion org/L: organisms/liter <: less than MCL: Maximum Contaminant Level RL: Reporting Limit

LSPC: result less than lower specification USPC: result greater than upper specification TIE: Tentatively Identified or Estimated VIOL: Violation (result exceeds MCL) **Laboratory Contacts:**

Lab Director: Mark Tolbert 470-524-0577 Carmen Pyles 470-524-0629 Inorganics: Metals: Shene Jones 470-524-0544 Mary Bowman 470-524-0639 Organics: GC Mass Spec: Ralph Schulz 470-524-0684 Mary Bowman 470-524-0709 Microbiology:

Sample ID: AK90676 Page 1

5804 Peachtree Corners East, Norcross, GA 30092-3403 (678) 248-7383

LABORATORY REPORT

Date Collected: 12/12/2021 Time Collected: 0:00 Sample Collector: J. BRYANT TO: Ga EPD Air Program Chlorination: **EPD** Air Prot Ambient Monitoring 4244 International Pkwy Ste 120 Sample Type: Atlanta, GA 30354 Received By: HΖ Date Received: 12/21/2021 Sample ID: AK90677 Time Received: 11:29 AM Facility Name: FULTON F2 QA Project: **DATA STUDY** Site ID: F2-QA Reporting Date: Location ID: 2/18/2022 Location Descr: Received Temperature: 20.9

ANALYTE	PARAMET CODE	ER EPA NOTE METHOD	RESULT	QUA UNITS	ALIFIER RL /	ANALY	ANALYSIS ST DATE	MCL QC R	
ETO by EPA Method TO-15 QC	Batch 1943:	39							
Bromofluorobenzene(Surrogate QC S	Std.)	EPA TO-15	9.7707	ppbV		KL	12/21/2021	8 to	12
Ethylene Oxide		EPA TO-15	0.2422	ppbV	0.0232	KL	12/21/2021		
ETO Results by EPA Method TO	D-15								
Bromofluorobenzene(Surrogate QC S	Std.)	EPA TO-15	69.8899	ug/m3		KL	12/21/2021	57.22 to	85.84
Ethylene Oxide		EPA TO-15	0.4366	ug/m3	0.0418	KL	12/21/2021		

COMMENTS: \$ETO received in the lab at 9 in Hg.

ug/L: micrograms/liter mg/L: milligrams/liter mg/kg: milligrams/kilogram ug/kg: micrograms/kilogram ug/g: micrograms/gram ppm: parts per million ppb: parts per billion org/L: organisms/liter <: less than MCL: Maximum Contaminant Level RL: Reporting Limit

LSPC: result less than lower specification USPC: result greater than upper specification TIE: Tentatively Identified or Estimated VIOL: Violation (result exceeds MCL) **Laboratory Contacts:**

Lab Director: Mark Tolbert 470-524-0577 Carmen Pyles 470-524-0629 Inorganics: Metals: Shene Jones 470-524-0544 Mary Bowman 470-524-0639 Organics: GC Mass Spec: Ralph Schulz 470-524-0684 Mary Bowman 470-524-0709 Microbiology:

Sample ID: AK90677 Page 1

5804 Peachtree Corners East, Norcross, GA 30092-3403 (678) 248-7383

LABORATORY REPORT

Date Collected: 12/12/2021 Time Collected: 0:00 Sample Collector: C. CULBERT TO: Ga EPD Air Program Chlorination: **EPD** Air Prot Ambient Monitoring 4244 International Pkwy Ste 120 Sample Type: Atlanta, GA 30354 Received By: HΖ Date Received: 12/17/2021 Sample ID: AK90678 Time Received: 8:36 AM Facility Name: DOUGLAS - GENERAL COFFEE Project: **DATA STUDY** Site ID: 013-069-0002 Reporting Date: Location ID: 2/18/2022 Location Descr: Received Temperature: 20.0

ANIAL X ==	PARAMETE			-	JALIFIE			ANALYSIS	MCL	
ANALYTE	CODE	NOTE METHOD	RESULI	UNITS		RL	ANALYS	T DATE	QC Ra	ange
ETO by EPA Method TO-	15 QC Batch 194339)								
Bromofluorobenzene(Surroga	te QC Std.)	EPA TO-15	9.8584	ppbV			KL	12/21/2021	8 to	12
Ethylene Oxide		EPA TO-15	0.0278	ppbV	SQ 2	0.0232	KL	12/21/2021		
ETO Results by EPA Met	hod TO-15									
Bromofluorobenzene(Surroga	te QC Std.)	EPA TO-15	70.5173	ug/m3			KL	12/21/2021	57.22 to	85.84
Ethylene Oxide		EPA TO-15	0.0501	ug/m3	SQ 2	0.0418	KL.	12/21/2021		

COMMENTS: \$ETO received in the lab at 21 psi. Pressure difference of >0.5 psi between receipt from field and receipt in lab.

ug/L: micrograms/liter mg/L: milligrams/liter mg/kg: milligrams/kilogram ug/kg: micrograms/kilogram ug/g: micrograms/gram ppm: parts per million ppb: parts per billion org/L: organisms/liter <: less than MCL: Maximum Contaminant Level RL: Reporting Limit

LSPC: result less than lower specification USPC: result greater than upper specification TIE: Tentatively Identified or Estimated VIOL: Violation (result exceeds MCL) **Laboratory Contacts:**

Lab Director: Mark Tolbert 470-524-0577 Carmen Pyles 470-524-0629 Inorganics: Metals: Shene Jones 470-524-0544 Mary Bowman 470-524-0639 Organics: GC Mass Spec: Ralph Schulz 470-524-0684 Mary Bowman 470-524-0709 Microbiology:

Sample ID: AK90678 Page 1

5804 Peachtree Corners East, Norcross, GA 30092-3403 (678) 248-7383

LABORATORY REPORT

Date Collected: 12/12/2021 Time Collected: 0:00 Sample Collector: H. STREET TO: Ga EPD Air Program Canister Number: 111216 **EPD** Air Prot Ambient Monitoring 4244 International Pkwy Ste 120 Canister Cleaned: 11/15/2021 Atlanta, GA 30354 Received By: HΖ Date Received: 12/15/2021 Sample ID: AK90679 Time Received: 11:12 AM Facility Name: SOUTH DEKALB Project: AIR Site ID: 013-089-0002 Reporting Date: Location ID: QCCAN 2/18/2022 Location Descr: Received Temperature: 20.0

ANALYTE	PARAMETI CODE	ER EPA NOTE METHOD	RESULT	Q UNITS	UALIFIE		ANALY	ANALYSIS ST DATE	MCL QC Ra	
ETO by EPA Method TO-15 QC B	atch 19433	39								
Bromofluorobenzene(Surrogate QC Sto	d.)	EPA TO-15	10.1015	ppbV			KL	12/21/2021	8 to	12
Ethylene Oxide		EPA TO-15	0.0345	ppbV	SQ	0.0232	KL	12/21/2021		
ETO Results by EPA Method TO-	15									
Bromofluorobenzene(Surrogate QC Sto	d.)	EPA TO-15	72.2561	ug/m3			KL	12/21/2021	57.22 to	85.84
Ethylene Oxide		EPA TO-15	0.0622	ug/m3	SQ	0.0418	KL	12/21/2021		

COMMENTS: \$ETO received in the lab at 5.4 psi.

ug/L: micrograms/liter mg/L: milligrams/liter mg/kg: milligrams/kilogram ug/kg: micrograms/kilogram ug/g: micrograms/gram ppm: parts per million ppb: parts per billion org/L: organisms/liter <: less than MCL: Maximu

MCL: Maximum Contaminant Level RL: Reporting Limit

LSPC: result less than lower specification USPC: result greater than upper specification TIE: Tentatively Identified or Estimated VIOL: Violation (result exceeds MCL) **Laboratory Contacts:**

Lab Director: Mark Tolbert 470-524-0577 Carmen Pyles 470-524-0629 Inorganics: Metals: Shene Jones 470-524-0544 Mary Bowman 470-524-0639 Organics: GC Mass Spec: Ralph Schulz 470-524-0684 Mary Bowman 470-524-0709 Microbiology:

Sample ID: AK90679 Page 1

5804 Peachtree Corners East, Norcross, GA 30092-3403 (678) 248-7383

LABORATORY REPORT

Date Collected: 12/12/2021 Time Collected: 0:00 Sample Collector: H. STREET TO: Ga EPD Air Program Canister Number: 110256 **EPD** Air Prot Ambient Monitoring 4244 International Pkwy Ste 120 Canister Cleaned: 11/15/2021 Atlanta, GA 30354 Received By: HΖ Date Received: 12/15/2021 Sample ID: AK90681 Time Received: 11:12 AM Facility Name: SOUTH DEKALB QA Project: AIR Site ID: 013-089-0002 Reporting Date: Location ID: 2/18/2022 Location Descr: Received Temperature: 20.0

ANALYTE	PARAMETE CODE I	R EPA NOTE METHOD	RESULT	Q UNITS	UALIFIE		ANALY	ANALYSIS ST DATE	MCL QC R	
ETO by EPA Method TO-15 QC E	Batch 194339)								
Bromofluorobenzene(Surrogate QC St	d.)	EPA TO-15	9.4182	ppbV			KL	12/21/2021	8 to	12
Ethylene Oxide		EPA TO-15	0.0588	ppbV	SQ	0.0232	KL	12/21/2021		
ETO Results by EPA Method TO	-15									
Bromofluorobenzene(Surrogate QC St	d.)	EPA TO-15	67.3685	ug/m3			KL	12/21/2021	57.22 to	85.84
Ethylene Oxide		EPA TO-15	0.106	ug/m3	SQ	0.0418	KL	12/21/2021		
ETO NATTS QA Replicate Precis	sion									
Ethylene Oxide		EPA TO-15	2.02	%RPD			KL	12/22/2021		25
ETO QA Replicate Result										
Bromofluorobenzene(Surrogate QC St	d.)	EPA TO-15	9.4408	ppbV			KL	12/21/2021	8 to	12
Ethylene Oxide		EPA TO-15	0.0600	ppbV	SQ	0.0232	KL	12/21/2021		

COMMENTS: \$ETO received in the labb at 4.4 psi.

ug/L: micrograms/liter mg/L: milligrams/liter mg/kg: milligrams/kilogram ug/kg: micrograms/kilogram ug/g: micrograms/gram ppm: parts per million ppb: parts per billion org/L: organisms/liter <: less than MCL: Maximum Contaminant Level RL: Reporting Limit

LSPC: result less than lower specification USPC: result greater than upper specification TIE: Tentatively Identified or Estimated VIOL: Violation (result exceeds MCL) **Laboratory Contacts:**

Lab Director: Mark Tolbert 470-524-0577 Carmen Pyles 470-524-0629 Inorganics: Metals: Shene Jones 470-524-0544 Mary Bowman 470-524-0639 Organics: GC Mass Spec: Ralph Schulz 470-524-0684 Mary Bowman 470-524-0709 Microbiology:

Sample ID: AK90681 Page 1

5804 Peachtree Corners East, Norcross, GA 30092-3403 (678) 248-7383

LABORATORY REPORT

	Date Collected:	12/18/2021
	Time Collected:	0:00
TO: Co EDD Air Drogram	Sample Collector:	H. STREET
TO: Ga EPD Air Program EPD Air Prot Ambient Monitoring	Canister Number:	114358
4244 International Pkwy Ste 120	Canister Cleaned:	11/29/2021
Atlanta, GA 30354	Received By:	HZ
O LIB AVOLUM	Date Received:	12/21/2021
Sample ID: AK91184 Facility Name: SOUTH DEKALB	Time Received:	11:29 AM
Site ID: 013-089-0002	Project:	AIR
Location ID: QCCAN	Reporting Date:	2/18/2022
Location Descr:	Received Temperature:	23.6 °C

F	PARAMETI	ER EPA		Ql	JALIFIE	ER		ANALYSIS	MCL	or .
ANALYTE	CODE	NOTE METHOD	RESULT	UNITS		RL A	ANALY	ST DATE	QC R	ange
ETO by EPA Method TO-15 QC Ba	atch 19433	39								
Bromofluorobenzene(Surrogate QC Std	.)	EPA TO-15	9.2667	ppbV			KL	12/21/2021	8 to	12
Ethylene Oxide		EPA TO-15	0.0677	ppbV	SQ	0.0232	KL	12/21/2021		
ETO Results by EPA Method TO-	15									
Bromofluorobenzene(Surrogate QC Std	.)	EPA TO-15	66.2848	ug/m3			KL	12/21/2021	57.22 to	85.84
Ethylene Oxide		EPA TO-15	0.122	ug/m3	SQ	0.0418	KL	12/21/2021		

COMMENTS: \$ETO received in the lab at 4.6 psi.

ug/L: micrograms/liter mg/L: milligrams/liter mg/kg: milligrams/kilogram ug/kg: micrograms/kilogram ug/g: micrograms/gram ppm: parts per million ppb: parts per billion org/L: organisms/liter <: less than MCI: Maxim

MCL: Maximum Contaminant Level

RL: Reporting Limit

LSPC: result less than lower specification USPC: result greater than upper specification TIE: Tentatively Identified or Estimated VIOL: Violation (result exceeds MCL) **Laboratory Contacts:**

Lab Director: Mark Tolbert 470-524-0577 Carmen Pyles 470-524-0629 Inorganics: Metals: Shene Jones 470-524-0544 Mary Bowman 470-524-0639 Organics: GC Mass Spec: Ralph Schulz 470-524-0684 Mary Bowman 470-524-0709 Microbiology:

Sample ID: AK91184 Page 1

5804 Peachtree Corners East, Norcross, GA 30092-3403 (678) 248-7383

LABORATORY REPORT

Date Collected: 12/24/2021 Time Collected: 0:00 Sample Collector: J. BRYANT TO: Ga EPD Air Program Chlorination: **EPD** Air Prot Ambient Monitoring 4244 International Pkwy Ste 120 Sample Type: Atlanta, GA 30354 Received By: HΖ Date Received: 1/5/2022 Sample ID: AK91185 Time Received: 11:37 AM Facility Name: COBB S6-SA Project: **DATA STUDY** Site ID: S6-SA Reporting Date: Location ID: 2/18/2022 Location Descr: Received Temperature: 21.0

ANALYTE	PARAMET CODE	ER EPA NOTE METHOD	RESULT	QUA UNITS	LIFIER RL /	ANALYS	ANALYSIS ST DATE	MCL QC R	
ETO by EPA Method TO-15 QC	Batch 1944	50							
Bromofluorobenzene(Surrogate QC S	Std.)	EPA TO-15	11.0252	ppbV		KL	1/7/2022	8 to	12
Ethylene Oxide		EPA TO-15	0.1164	ppbV	0.0232	KL	1/7/2022		
ETO Results by EPA Method TO	D-15								
Bromofluorobenzene(Surrogate QC S	Std.)	EPA TO-15	78.8634	ug/m3		KL	1/7/2022	57.22 to	85.84
Ethylene Oxide		EPA TO-15	0.2098	ug/m3	0.0418	KL	1/7/2022		

COMMENTS: \$ETO received in the lab at 4.5 in Hg.

ug/L: micrograms/liter mg/L: milligrams/kilogram mg/kg: milligrams/kilogram ug/kg: micrograms/kilogram ug/g: micrograms/gram ppm: parts per million ppb: parts per billion org/L: organisms/liter <: less than

MCL: Maximum Contaminant Level

RL: Reporting Limit

LSPC: result less than lower specification USPC: result greater than upper specification TIE: Tentatively Identified or Estimated VIOL: Violation (result exceeds MCL) **Laboratory Contacts:**

Lab Director: Mark Tolbert 470-524-0577 Carmen Pyles 470-524-0629 Inorganics: Metals: Shene Jones 470-524-0544 Mary Bowman 470-524-0639 Organics: GC Mass Spec: Ralph Schulz 470-524-0684 Mary Bowman 470-524-0709 Microbiology:

Sample ID: AK91185 Page 1

5804 Peachtree Corners East, Norcross, GA 30092-3403 (678) 248-7383

LABORATORY REPORT

Date Collected: 12/21/2021 Time Collected: 0:00 Sample Collector: J. BRYANT TO: Ga EPD Air Program Chlorination: **EPD** Air Prot Ambient Monitoring 4244 International Pkwy Ste 120 Sample Type: Т Atlanta, GA 30354 Received By: HΖ Date Received: 1/5/2022 Sample ID: AK91186 Time Received: 11:37 AM Facility Name: COBB S2 S6-SA S7-SA FB Project: **DATA STUDY** Site ID: Reporting Date: Location ID: 2/18/2022 Location Descr: Received Temperature: 21.0

	PARAMET	ER EPA		Q	UALIFIE	ER		ANALYSIS	MCL	. or
ANALYTE	CODE	NOTE METHOD	RESULT	UNITS		RL	ANALYS	T DATE	QC R	ange
ETO by EPA Method TO-15 QC I	Batch 1944	50								
Bromofluorobenzene(Surrogate QC St	:d.)	EPA TO-15	9.8805	ppbV			KL	1/7/2022	8 to	12
Ethylene Oxide		EPA TO-15	0	ppbV	ND	0.0232	. KL	1/7/2022		
ETO Results by EPA Method TO	-15									
Bromofluorobenzene(Surrogate QC St	:d.)	EPA TO-15	70.6753	ug/m3			KL	1/7/2022	57.22 to	85.84
Ethylene Oxide		EPA TO-15	0	ug/m3	ND	0.0418	KL.	1/7/2022		

COMMENTS: \$ETO received in the lab at 29 in Hg.

ug/L: micrograms/liter mg/L: milligrams/liter mg/kg: milligrams/kilogram ug/kg: micrograms/kilogram ug/g: micrograms/gram ppm: parts per million ppb: parts per billion org/L: organisms/liter <: less than MCL: Maximum Contaminant Level RL: Reporting Limit

LSPC: result less than lower specification USPC: result greater than upper specification TIE: Tentatively Identified or Estimated VIOL: Violation (result exceeds MCL) **Laboratory Contacts:**

Lab Director: Mark Tolbert 470-524-0577 Carmen Pyles 470-524-0629 Inorganics: Metals: Shene Jones 470-524-0544 Mary Bowman 470-524-0639 Organics: GC Mass Spec: Ralph Schulz 470-524-0684 Mary Bowman 470-524-0709 Microbiology:

Sample ID: AK91186 Page 1

5804 Peachtree Corners East, Norcross, GA 30092-3403 (678) 248-7383

LABORATORY REPORT

Date Collected: 12/24/2021 Time Collected: 0:00 Sample Collector: J. BRYANT TO: Ga EPD Air Program Chlorination: **EPD** Air Prot Ambient Monitoring 4244 International Pkwy Ste 120 Sample Type: Atlanta, GA 30354 Received By: HΖ Date Received: 1/5/2022 Sample ID: AK91187 Time Received: 11:37 AM Facility Name: COBB S7-SA Project: **DATA STUDY** Site ID: S7-SA Reporting Date: Location ID: 2/18/2022 Location Descr: Received Temperature: 21.0

ANALYTE	PARAMET CODE	ER EPA NOTE METHOD	RESULT	QUA UNITS	LIFIER RL /	ANALYS	ANALYSIS F DATE	MCL QC R	
ETO by EPA Method TO-15 QC E	Batch 1944	50							
Bromofluorobenzene(Surrogate QC St	d.)	EPA TO-15	10.9596	ppbV		KL	1/7/2022	8 to	12
Ethylene Oxide		EPA TO-15	0.1660	ppbV	0.0232	KL	1/7/2022		
ETO Results by EPA Method TO	-15								
Bromofluorobenzene(Surrogate QC St	d.)	EPA TO-15	78.3941	ug/m3		KL	1/7/2022	57.22 to	85.84
Ethylene Oxide		EPA TO-15	0.2992	ug/m3	0.0418	KL	1/7/2022		

COMMENTS: \$ETO received in the lab at 5 in Hg.

ug/L: micrograms/liter mg/L: milligrams/liter mg/kg: milligrams/kilogram ug/kg: micrograms/kilogram ug/g: micrograms/gram ppm: parts per million ppb: parts per billion org/L: organisms/liter <: less than MCL: Maximum Contaminant Level RL: Reporting Limit

LSPC: result less than lower specification USPC: result greater than upper specification TIE: Tentatively Identified or Estimated VIOL: Violation (result exceeds MCL) **Laboratory Contacts:**

Lab Director: Mark Tolbert 470-524-0577 Carmen Pyles 470-524-0629 Inorganics: Metals: Shene Jones 470-524-0544 Mary Bowman 470-524-0639 Organics: GC Mass Spec: Ralph Schulz 470-524-0684 Mary Bowman 470-524-0709 Microbiology:

Sample ID: AK91187 Page 1

5804 Peachtree Corners East, Norcross, GA 30092-3403 (678) 248-7383

LABORATORY REPORT

Date Collected: 12/24/2021 Time Collected: 0:00 Sample Collector: J. BRYANT TO: Ga EPD Air Program Chlorination: **EPD** Air Prot Ambient Monitoring 4244 International Pkwy Ste 120 Sample Type: Atlanta, GA 30354 Received By: HΖ Date Received: 1/5/2022 Sample ID: AK91188 Time Received: 11:37 AM Facility Name: COBB S2 Project: **DATA STUDY** Site ID: Reporting Date: Location ID: 2/18/2022 Location Descr: Received Temperature: 21.0

ANALYTE	PARAMET CODE	ER EPA NOTE METHOD	RESULT	QUA UNITS	LIFIER RL A	ANALYS	ANALYSIS T DATE	MCL QC Ra	
ETO by EPA Method TO-15 QC B	Batch 1944	50							
Bromofluorobenzene(Surrogate QC St	d.)	EPA TO-15	10.5550	ppbV		KL	1/7/2022	8 to	12
Ethylene Oxide		EPA TO-15	0.1289	ppbV	0.0232	KL	1/7/2022		
ETO Results by EPA Method TO	-15								
Bromofluorobenzene(Surrogate QC St	d.)	EPA TO-15	75.5	ug/m3		KL	1/7/2022	57.22 to	85.84
Ethylene Oxide		EPA TO-15	0.2323	ug/m3	0.0418	KL	1/7/2022		

COMMENTS: \$ETO received in the lab at 2.5 in Hg.

ug/L: micrograms/liter mg/L: milligrams/liter mg/kg: milligrams/kilogram ug/kg: micrograms/kilogram ug/g: micrograms/gram ppm: parts per million ppb: parts per billion org/L: organisms/liter <: less than MCL: Maximum Contaminant Level

RL: Reporting Limit LSPC: result less than lower specification USPC: result greater than upper specification TIE: Tentatively Identified or Estimated VIOL: Violation (result exceeds MCL) Laboratory Contacts:

Lab Director: Mark Tolbert 470-524-0577 Carmen Pyles 470-524-0629 Inorganics: Metals: Shene Jones 470-524-0544 Mary Bowman 470-524-0639 Organics: GC Mass Spec: Ralph Schulz 470-524-0684 Mary Bowman 470-524-0709 Microbiology:

Sample ID: AK91188 Page 1

5804 Peachtree Corners East, Norcross, GA 30092-3403 (678) 248-7383

LABORATORY REPORT

Date Collected: 12/20/2021 Time Collected: 0:00 Sample Collector: J. BRYANT TO: Ga EPD Air Program Chlorination: **EPD** Air Prot Ambient Monitoring 4244 International Pkwy Ste 120 Sample Type: Т Atlanta, GA 30354 Received By: HΖ Date Received: 1/5/2022 Sample ID: AK91189 Time Received: 11:36 AM Facility Name: COVINGTON C2 C3-SA FB Project: **DATA STUDY** Site ID: Reporting Date: Location ID: 2/18/2022 Location Descr: Received Temperature: 21.0

ANALYTE	PARAMET CODE	ER EPA NOTE METHOD	RESULT	QI UNITS	UALIFIE		A ANALYST	NALYSIS DATE	MCL QC R	
ETO by EPA Method TO-15 QC E	Batch 1944	50								
Bromofluorobenzene(Surrogate QC St	d.)	EPA TO-15	9.8262	ppbV			KL	1/7/2022	8 to	12
Ethylene Oxide		EPA TO-15	0	ppbV	ND	0.0232	KL	1/7/2022		
ETO Results by EPA Method TO	-15									
Bromofluorobenzene(Surrogate QC St	d.)	EPA TO-15	70.2869	ug/m3			KL	1/7/2022	57.22 to	85.84
Ethylene Oxide		EPA TO-15	0	ug/m3	ND	0.0418	KL	1/7/2022		

COMMENTS: \$ETO received in the lab at 29 in Hg.

ug/L: micrograms/liter mg/L: milligrams/liter mg/kg: milligrams/kilogram ug/kg: micrograms/kilogram ug/g: micrograms/gram ppm: parts per million ppb: parts per billion org/L: organisms/liter <: less than MCL: Maximum Contaminant Level RL: Reporting Limit

LSPC: result less than lower specification USPC: result greater than upper specification TIE: Tentatively Identified or Estimated VIOL: Violation (result exceeds MCL) **Laboratory Contacts:**

Lab Director: Mark Tolbert 470-524-0577 Carmen Pyles 470-524-0629 Inorganics: Metals: Shene Jones 470-524-0544 Mary Bowman 470-524-0639 Organics: GC Mass Spec: Ralph Schulz 470-524-0684 Mary Bowman 470-524-0709 Microbiology:

Sample ID: AK91189 Page 1

5804 Peachtree Corners East, Norcross, GA 30092-3403 (678) 248-7383

LABORATORY REPORT

Date Collected: 12/24/2021 Time Collected: 0:00 Sample Collector: J. BRYANT TO: Ga EPD Air Program Chlorination: **EPD** Air Prot Ambient Monitoring 4244 International Pkwy Ste 120 Sample Type: Atlanta, GA 30354 Received By: ΗZ Date Received: 1/5/2022 Sample ID: AK91190 Time Received: 11:37 AM Facility Name: COVINGTON C2 Project: **DATA STUDY** Site ID: Reporting Date: Location ID: 2/18/2022 Location Descr: Received Temperature: 21.0

ANALYTE	PARAMET CODE	ER EPA NOTE METHOD	RESULT	QU <i>A</i> UNITS	ALIFIER RL /	ANALYS	ANALYSIS F DATE	MCL QC Ra	
ETO by EPA Method TO-15 QC E	Batch 1944	50							
Bromofluorobenzene(Surrogate QC St	d.)	EPA TO-15	10.0110	ppbV		KL	1/7/2022	8 to	12
Ethylene Oxide		EPA TO-15	0.1478	ppbV	0.0232	KL	1/7/2022		
ETO Results by EPA Method TO	-15								
Bromofluorobenzene(Surrogate QC St	d.)	EPA TO-15	71.6088	ug/m3		KL	1/7/2022	57.22 to	85.84
Ethylene Oxide		EPA TO-15	0.2664	ug/m3	0.0418	KL	1/7/2022		

COMMENTS: \$ETO received in the lab at 6.5 in Hg.

ug/L: micrograms/liter mg/L: milligrams/kilogram mg/kg: milligrams/kilogram ug/kg: micrograms/kilogram ug/g: micrograms/gram ppm: parts per million ppb: parts per billion org/L: organisms/liter <: less than

MCL: Maximum Contaminant Level

RL: Reporting Limit

LSPC: result less than lower specification USPC: result greater than upper specification TIE: Tentatively Identified or Estimated VIOL: Violation (result exceeds MCL) **Laboratory Contacts:**

Lab Director: Mark Tolbert 470-524-0577 Carmen Pyles 470-524-0629 Inorganics: Metals: Shene Jones 470-524-0544 Mary Bowman 470-524-0639 Organics: GC Mass Spec: Ralph Schulz 470-524-0684 Mary Bowman 470-524-0709 Microbiology:

Sample ID: AK91190 Page 1

5804 Peachtree Corners East, Norcross, GA 30092-3403 (678) 248-7383

LABORATORY REPORT

Date Collected: 12/24/2021 Time Collected: 0:00 Sample Collector: J. BRYANT TO: Ga EPD Air Program Chlorination: **EPD** Air Prot Ambient Monitoring 4244 International Pkwy Ste 120 Sample Type: Atlanta, GA 30354 Received By: ΗZ Date Received: 1/5/2022 Sample ID: AK91191 Time Received: 11:37 AM Facility Name: COVINGTON C3-SA Project: **DATA STUDY** Site ID: Reporting Date: Location ID: 2/18/2022 Location Descr: Received Temperature: 21.0

	PARAMET	ARAMETER EPA			QUALIFIER			NALYSIS	MCL or	
ANALYTE	CODE	NOTE METHOD	RESULT	UNITS		RL	ANALYS	DATE	QC R	ange
ETO by EPA Method TO-15 QC B	atch 1944	50								
Bromofluorobenzene(Surrogate QC Sto	d.)	EPA TO-15	9.9118	ppbV			KL	1/7/2022	8 to	12
Ethylene Oxide		EPA TO-15	0.0672	ppbV	SQ	0.0232	2 KL	1/7/2022		
ETO Results by EPA Method TO-	-15									
Bromofluorobenzene(Surrogate QC Sto	d.)	EPA TO-15	70.8992	ug/m3			KL	1/7/2022	57.22 to	85.84
Ethylene Oxide		EPA TO-15	0.1211	ug/m3	SQ	0.0418	3 KL	1/7/2022		

COMMENTS: \$ETO received in the lab at 0 psi.

ug/L: micrograms/liter mg/L: milligrams/liter mg/kg: milligrams/kilogram ug/kg: micrograms/kilogram ug/g: micrograms/gram ppm: parts per million ppb: parts per billion org/L: organisms/liter <: less than MCL: Maximum Contaminant Level RL: Reporting Limit

LSPC: result less than lower specification USPC: result greater than upper specification TIE: Tentatively Identified or Estimated VIOL: Violation (result exceeds MCL) **Laboratory Contacts:**

Lab Director: Mark Tolbert 470-524-0577 Carmen Pyles 470-524-0629 Inorganics: Metals: Shene Jones 470-524-0544 Mary Bowman 470-524-0639 Organics: GC Mass Spec: Ralph Schulz 470-524-0684 Mary Bowman 470-524-0709 Microbiology:

Sample ID: AK91191 Page 1

5804 Peachtree Corners East, Norcross, GA 30092-3403 (678) 248-7383

LABORATORY REPORT

Date Collected: 12/24/2021 Time Collected: 0:00 Sample Collector: J. BRYANT TO: Ga EPD Air Program Chlorination: **EPD** Air Prot Ambient Monitoring 4244 International Pkwy Ste 120 Sample Type: Atlanta, GA 30354 Received By: ΗZ Date Received: 1/5/2022 Sample ID: AK91192 Time Received: 11:37 AM Facility Name: FULTON F1-SA Project: **DATA STUDY** Site ID: F1-SA Reporting Date: Location ID: QCCAN 2/18/2022 Location Descr: Received Temperature: 21.0

ANALYTE	PARAMET CODE	ER EPA NOTE METHOD	RESULT	QI UNITS	UALIFIE		ANALYS	ANALYSIS r date	MCL QC R	
ETO by EPA Method TO-15 QC B	atch 1944	50								
Bromofluorobenzene(Surrogate QC Sto	d.)	EPA TO-15	10.3340	ppbV			KL	1/7/2022	8 to	12
Ethylene Oxide		EPA TO-15	0.0602	ppbV	SQ	0.0232	KL	1/7/2022		
ETO Results by EPA Method TO-	15									
Bromofluorobenzene(Surrogate QC Sto	d.)	EPA TO-15	73.9192	ug/m3			KL	1/7/2022	57.22 to	85.84
Ethylene Oxide		EPA TO-15	0.1085	ug/m3	SQ	0.0418	KL	1/7/2022		

COMMENTS: \$ETO received in the lab at 5 in Hg.

ug/L: micrograms/liter mg/L: milligrams/liter mg/kg: milligrams/kilogram ug/kg: micrograms/kilogram ug/g: micrograms/gram ppm: parts per million ppb: parts per billion org/L: organisms/liter

<: less than MCL: Maximum Contaminant Level

RL: Reporting Limit LSPC: result less than lower specification TIE: Tentatively Identified or Estimated

USPC: result greater than upper specification VIOL: Violation (result exceeds MCL)

Laboratory Contacts:

Lab Director: Mark Tolbert 470-524-0577 Carmen Pyles 470-524-0629 Inorganics: Metals: Shene Jones 470-524-0544 Mary Bowman 470-524-0639 Organics: GC Mass Spec: Ralph Schulz 470-524-0684 Mary Bowman 470-524-0709 Microbiology:

Sample ID: AK91192 Page 1

5804 Peachtree Corners East, Norcross, GA 30092-3403 (678) 248-7383

LABORATORY REPORT

Date Collected: 12/21/2021 Time Collected: 0:00 Sample Collector: J. BRYANT TO: Ga EPD Air Program Chlorination: **EPD** Air Prot Ambient Monitoring 4244 International Pkwy Ste 120 Sample Type: Т Atlanta, GA 30354 Received By: HΖ Date Received: 1/5/2022 Sample ID: AK91193 Time Received: 11:37 AM Facility Name: FULTON F2 F1-SA FB Project: **DATA STUDY** Site ID: Reporting Date: Location ID: 2/18/2022 Location Descr: Received Temperature: 21.0

ANALYTE	PARAMETEI CODE 1	R EPA NOTE METHOD	RESULT	Ql UNITS	JALIFIE		A ANALYST	NALYSIS DATE	MCL QC R	
ETO by EPA Method TO-15 QC B	Batch 194450									
Bromofluorobenzene(Surrogate QC Sto	d.)	EPA TO-15	9.8525	ppbV			KL	1/7/2022	8 to	12
Ethylene Oxide		EPA TO-15	0	ppbV	ND	0.0232	KL	1/7/2022		
ETO Results by EPA Method TO-	-15									
Bromofluorobenzene(Surrogate QC Sto	d.)	EPA TO-15	70.475	ug/m3			KL	1/7/2022	57.22 to	85.84
Ethylene Oxide		EPA TO-15	0	ug/m3	ND	0.0418	KL	1/7/2022		

COMMENTS: \$ETO received in the lab at 29 in Hg.

ug/L: micrograms/liter mg/L: milligrams/liter mg/kg: milligrams/kilogram ug/kg: micrograms/kilogram ug/g: micrograms/gram ppm: parts per million ppb: parts per billion org/L: organisms/liter

<: less than MCL: Maximum Contaminant Level

RL: Reporting Limit LSPC: result less than lower specification

USPC: result greater than upper specification TIE: Tentatively Identified or Estimated VIOL: Violation (result exceeds MCL)

Laboratory Contacts:

Lab Director: Mark Tolbert 470-524-0577 Carmen Pyles 470-524-0629 Inorganics: Metals: Shene Jones 470-524-0544 Mary Bowman 470-524-0639 Organics: GC Mass Spec: Ralph Schulz 470-524-0684 Mary Bowman 470-524-0709 Microbiology:

Page 1 Sample ID: AK91193

5804 Peachtree Corners East, Norcross, GA 30092-3403 (678) 248-7383

LABORATORY REPORT

Date Collected: 12/24/2021 Time Collected: 0:00 Sample Collector: J. BRYANT TO: Ga EPD Air Program Chlorination: **EPD** Air Prot Ambient Monitoring 4244 International Pkwy Ste 120 Sample Type: Atlanta, GA 30354 Received By: ΗZ Date Received: 1/5/2022 Sample ID: AK91194 Time Received: 11:37 AM Facility Name: FULTON F2 Project: **DATA STUDY** Site ID: Reporting Date: Location ID: 2/18/2022 Location Descr: Received Temperature: 21.0

-		ARAMETER EPA CODE NOTE METHOD RESULT			QUALIFIER			NALYSIS	MCL or QC Range	
ANALYTE	CODE	NOIE METHOD	RESULT	UNITS		RL .	ANALYST	DATE	QC R	ange
ETO by EPA Method TO-15 QC Ba	atch 19445	0								
Bromofluorobenzene(Surrogate QC Std	.)	EPA TO-15	10.7457	ppbV			KL	1/7/2022	8 to	12
Ethylene Oxide		EPA TO-15	0.2904	ppbV	2	0.0232	KL	1/7/2022		
ETO Results by EPA Method TO-	15									
Bromofluorobenzene(Surrogate QC Std	.)	EPA TO-15	76.8641	ug/m3			KL	1/7/2022	57.22 to	85.84
Ethylene Oxide		EPA TO-15	0.5235	ug/m3	2	0.0418	KL	1/7/2022		

COMMENTS: \$ETO received in the lab at 0.5 in Hg. Pressure difference of >3 in Hg between receipt from field and receipt in lab.

ug/L: micrograms/liter mg/L: milligrams/liter mg/kg: milligrams/kilogram ug/kg: micrograms/kilogram ug/g: micrograms/gram ppm: parts per million ppb: parts per billion org/L: organisms/liter <: less than MCL: Maximum Contaminant Level RL: Reporting Limit

LSPC: result less than lower specification USPC: result greater than upper specification TIE: Tentatively Identified or Estimated VIOL: Violation (result exceeds MCL) **Laboratory Contacts:**

Lab Director: Mark Tolbert 470-524-0577 Carmen Pyles 470-524-0629 Inorganics: Metals: Shene Jones 470-524-0544 Mary Bowman 470-524-0639 Organics: GC Mass Spec: Ralph Schulz 470-524-0684 Mary Bowman 470-524-0709 Microbiology:

Sample ID: AK91194 Page 1

5804 Peachtree Corners East, Norcross, GA 30092-3403 (678) 248-7383

LABORATORY REPORT

Date Collected: 12/24/2021 Time Collected: 0:00 Sample Collector: C. CULBERT TO: Ga EPD Air Program Chlorination: **EPD** Air Prot Ambient Monitoring 4244 International Pkwy Ste 120 Sample Type: Atlanta, GA 30354 Received By: HΖ Date Received: 1/5/2022 Sample ID: AK91195 Time Received: 7:54 AM Facility Name: douglas - general coffee Project: **DATA STUDY** Site ID: 013-069-0002 Reporting Date: Location ID: 2/18/2022 Location Descr: Received Temperature: 20.6

	PARAMET	ER EPA	QUA		ANALYSIS	MCL or			
ANALYTE	CODE	NOTE METHOD	RESULT	UNITS	RL /	ANALYS	T DATE	QC R	ange
ETO by EPA Method TO-15 QC B	atch 1944	17							
Bromofluorobenzene(Surrogate QC Sto	l.)	EPA TO-15	10.1173	ppbV		KL	1/5/2022	8 to	12
Ethylene Oxide		EPA TO-15	0.0740	ppbV	0.0232	KL	1/5/2022		
ETO Results by EPA Method TO-	15								
Bromofluorobenzene(Surrogate QC Sto	l.)	EPA TO-15	72.3692	ug/m3		KL	1/5/2022	57.22 to	85.84
Ethylene Oxide		EPA TO-15	0.1334	ug/m3	0.0418	KL	1/5/2022		

COMMENTS: \$ETO received in the lab at 22.6 psi.

ug/L: micrograms/liter mg/L: milligrams/liter mg/kg: milligrams/kilogram ug/kg: micrograms/kilogram ug/g: micrograms/gram ppm: parts per million ppb: parts per billion org/L: organisms/liter <: less than MCL: Maximum Contaminant Level RL: Reporting Limit

LSPC: result less than lower specification USPC: result greater than upper specification TIE: Tentatively Identified or Estimated VIOL: Violation (result exceeds MCL) **Laboratory Contacts:**

Lab Director: Mark Tolbert 470-524-0577 Carmen Pyles 470-524-0629 Inorganics: Metals: Shene Jones 470-524-0544 Mary Bowman 470-524-0639 Organics: GC Mass Spec: Ralph Schulz 470-524-0684 Mary Bowman 470-524-0709 Microbiology:

Sample ID: AK91195 Page 1

5804 Peachtree Corners East, Norcross, GA 30092-3403 (678) 248-7383

LABORATORY REPORT

	Date Collected:	12/24/2021
	Time Collected:	0:00
TO: Co EDD Air Drogram	Sample Collector:	H. STREET
TO: Ga EPD Air Program EPD Air Prot Ambient Monitoring	Canister Number:	110325
4244 International Pkwy Ste 120	Canister Cleaned:	11/29/2021
Atlanta, GA 30354	Received By:	HZ
Committee Dr. Alkohano	Date Received:	12/29/2021
Sample ID: AK91196 Facility Name: south dekalb	Time Received:	11:40 AM
Site ID: 013-089-0002	Project:	AIR
Location ID:	Reporting Date:	2/18/2022
Location Descr:	Received Temperature:	19.9 °C

į.	PARAMET			QUALIFIER		ANALYSIS		MCL or	
ANALYTE	CODE NOTE METHOD RESULT UNITS RL ANAL		ANALYST	IALYST DATE		QC Range			
ETO by EPA Method TO-15 QC B	atch 19441	17							
Bromofluorobenzene(Surrogate QC Std	l.)	EPA TO-15	9.8187	ppbV		KL	1/5/2022	8 to	12
Ethylene Oxide		EPA TO-15	0.1269	ppbV	0.0232	KL	1/5/2022		
ETO Results by EPA Method TO-	15								
Bromofluorobenzene(Surrogate QC Std	l.)	EPA TO-15	70.2333	ug/m3		KL	1/5/2022	57.22 to	85.84
Ethylene Oxide		EPA TO-15	0.2287	ug/m3	0.0418	KL	1/5/2022		

COMMENTS: \$ETO received in the lab at 5.4 psi.

ug/L: micrograms/liter ug/L: micrograms/liter mg/kg: milligrams/kilogram ug/kg: micrograms/kilogram ug/g: micrograms/gram ppm: parts per million ppb: parts per billion org/L: organisms/liter

<: less than MCL: Maximum Contaminant Level RL: Reporting Limit

LSPC: result less than lower specification USPC: result greater than upper specification TIE: Tentatively Identified or Estimated

VIOL: Violation (result exceeds MCL)

Laboratory Contacts:

Lab Director: Mark Tolbert 470-524-0577 Carmen Pyles 470-524-0629 Inorganics: Metals: Shene Jones 470-524-0544 Mary Bowman 470-524-0639 Organics: GC Mass Spec: Ralph Schulz 470-524-0684 Mary Bowman 470-524-0709 Microbiology:

Sample ID: AK91196 Page 1

5804 Peachtree Corners East, Norcross, GA 30092-3403 (678) 248-7383

LABORATORY REPORT

Date Collected: 12/30/2021 Time Collected: 0:00 Sample Collector: H. STREET TO: Ga EPD Air Program Canister Number: 114348 EPD Air Prot Ambient Monitoring 4244 International Pkwy Ste 120 Canister Cleaned: 12/14/2021 Atlanta, GA 30354 Received By: HΖ Date Received: 1/4/2022 Sample ID: AK92591 Time Received: 10:43 AM Facility Name: SOUTH DEKALB Project: AIR Site ID: 013-089-0002 Reporting Date: Location ID: 2/18/2022 Location Descr: Received Temperature: 3.9

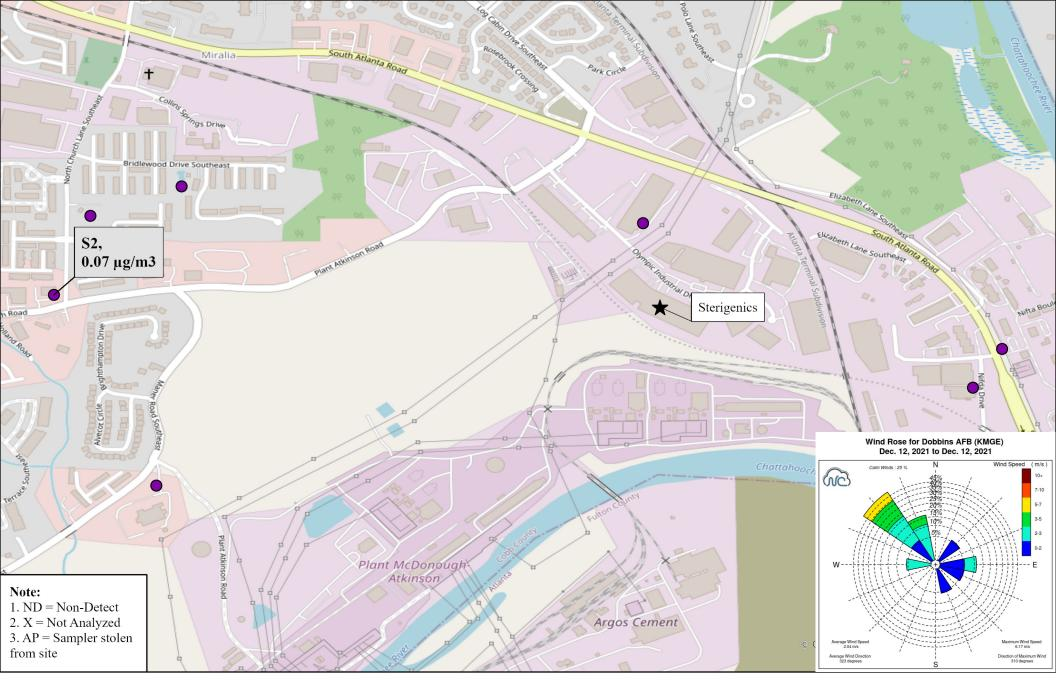
FANALYTE	PARAMETER EPA CODE NOTE METHOD RESULT		QUALIFIER UNITS RL A			ANALYS	ANALYSIS T DATE	MCL or QC Range		
ETO by EPA Method TO-15 QC Ba	atch 1944	17								
Bromofluorobenzene(Surrogate QC Std	.)	EPA TO-15	11.0022	ppbV			KL	1/5/2022	8 to	12
Ethylene Oxide		EPA TO-15	0.0547	ppbV	SQ	0.0232	. KL	1/5/2022		
ETO Results by EPA Method TO-	15									
Bromofluorobenzene(Surrogate QC Std	.)	EPA TO-15	78.6989	ug/m3			KL	1/5/2022	57.22 to	85.84
Ethylene Oxide		EPA TO-15	0.0986	ug/m3	SQ	0.0418	KL	1/5/2022		
COMMENTS: \$ETO received in the la	ab at 5.2 ps	ii.								

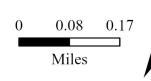
ug/L: micrograms/liter mg/L: milligrams/liter mg/kg: milligrams/kilogram ug/kg: micrograms/kilogram ug/g: micrograms/gram ppm: parts per million ppb: parts per billion org/L: organisms/liter <: less than
MCL: Maximum Contaminant Level
RL: Reporting Limit

LSPC: result less than lower specification USPC: result greater than upper specification TIE: Tentatively Identified or Estimated VIOL: Violation (result exceeds MCL) **Laboratory Contacts:**

Lab Director: Mark Tolbert 470-524-0577 Carmen Pyles Inorganics: 470-524-0629 Metals: Shene Jones 470-524-0544 Mary Bowman 470-524-0639 Organics: GC Mass Spec: Ralph Schulz 470-524-0684 Mary Bowman 470-524-0709 Microbiology:

Sample ID: AK92591 Page 1





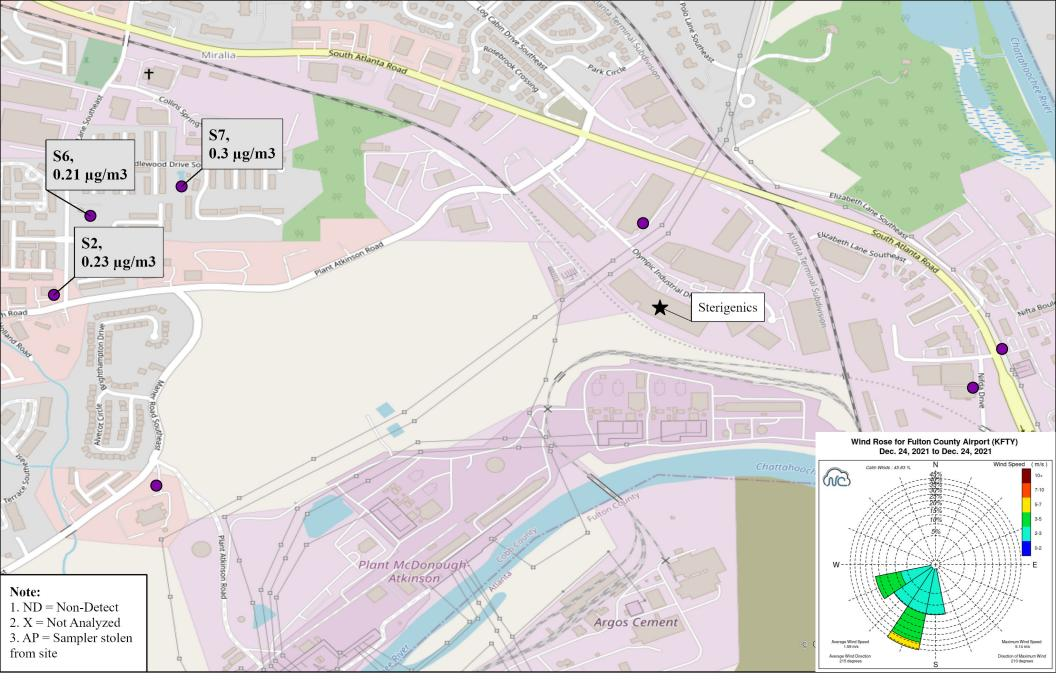
Site ID, Concentration (µg/m3)


Ethylene Oxide Sampling Cobb County, GA

12/12/2021

Sampled By: Georgia Environmental Protection Division Analyzed By: Georgia Environmental Protection Division







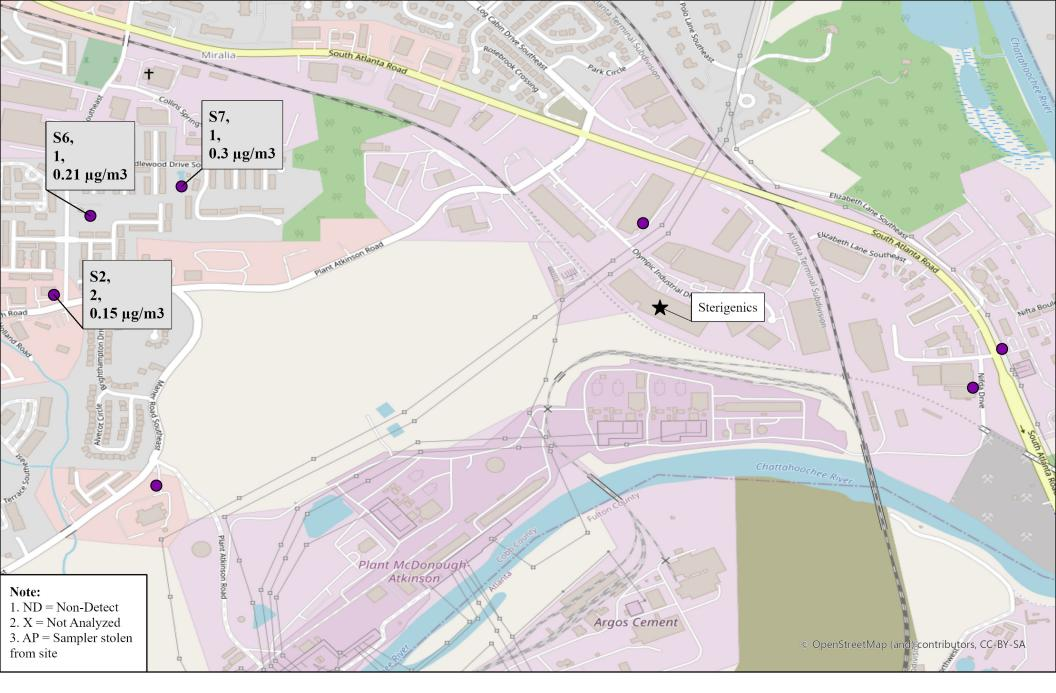
Site ID, Concentration (µg/m3)


Ethylene Oxide Sampling Cobb County, GA

12/24/2021

Sampled By: Georgia Environmental Protection Division Analyzed By: Georgia Environmental Protection Division







Site ID, Number of Samples, Concentration (μg/m3) Ethylene Oxide Sampling Cobb County, GA

December 2021 Site Average Values

Note: Not detectable values were included in average calculations as a value of 0.

Sampled By: Georgia Environmental Protection Division Analyzed By: Georgia Environmental Protection Division

